

SOLAR INVERTERS

### **ABB** central inverters

### PVS800 - 500 to 1000 kW



ABB central inverters raise reliability, efficiency and ease of installation to new levels. The inverters are aimed at system integrators and end users who require high performance solar inverters for large photovoltaic (PV) power plants. The inverters are optimized for cost-efficient multi-megawatt power plants.

— 01 ABB central inverter, PVS800

#### World's leading inverter platform

The ABB central inverters have been developed on the basis of decades of experience in the industry and proven technology platform. Unrivalled expertise from the world's market and technology leader in frequency converters is the hallmark of this solar inverter series.


Based on ABB's highly successful platform and the most widely used frequency converters on the market – the inverters are the most efficient and cost-effective way to convert the direct current (DC) generated by solar modules into high-quality and CO<sub>2</sub>-free alternating current (AC) that can be fed into the power distribution network.

#### Solar inverters from ABB

ABB central inverters are ideal for large PV power plants but are also suitable for large-sized power plants installed in commercial or industrial buildings. High efficiency, proven components, compact and modular design and a host of life cycle services ensures ABB central inverters provide a rapid return on investment.

### Highlights

- · High total performance
- · Modular and compact product design
- Extensive DC and AC side protection
- Full grid support functionality
- · Fast and easy installation
- Complete range of industrial-type data communication options, including remote monitoring
- Life cycle service and support through ABB's extensive global service network



# Maximize yields without losing a watt

O2 A view from ABB inverter station PVS800-IS, housing two PVS800 central inverters.

#### Maximum energy and feed-in revenues

ABB central inverters have a high total efficiency level. Optimized and accurate system control and a maximum power point tracking (MPPT) algorithm together with high efficiency power converter design ensure that maximum energy is delivered to the power distribution network from the PV modules. For end users this generates the highest possible revenues from the feed-in tariffs.

#### **Proven ABB components**

The inverters comprise proven ABB components with a long track record of performance excellence in demanding applications and harsh environments. Equipped with extensive electrical and mechanical protection, the inverters are engineered to provide a long and reliable service life of at least 20 years.

#### Compact and modular design

The inverters are designed for fast and easy installation. The industrial design and modular platform provides a wide range of options like remote monitoring, fieldbus connection and modular and flexible DC input cabinet. The integrated DC cabinet saves space and costs as the solar array junction boxes can be connected directly to the inverter DC cabinet fused busbars. The inverters are customized to meet end user needs and are available with short delivery times.

## Effective connectivity to power distribution network

ABB's transformerless central inverter series enables system integrators to design the PV power plant using optimum combination of different power rating inverters. Inverters are connected to the medium voltage (MV) power distribution network either centrally or in a distributed manner depending on the plant size and shape and network connection position.

#### Advanced grid support features

ABB central inverter software includes all the latest grid support and monitoring features including active power limitation, low voltage ride through (LVRT) with current feed-in and reactive power control. Active and reactive power output can be limited by using an external source. Active power can also be limited automatically as a function of grid frequency.

All grid support functions are parameterized allowing easy adjusting for local utility requirements. ABB central inverters are also able to support grid stability even at night by providing reactive power with the DC input disconnected.

### **ABB** central inverters

### PVS800 - 500 to 1000 kW



#### High total performance

- · High efficiency
- Low auxiliary power consumption
- Efficient maximum power point tracking
- Long and reliable service life of at least 20 years

#### Full grid support functionality

- Reactive power compensation also during the night time
- Active power limitation
- Low voltage ride through with current feed in

#### Grid code compatibility

- Wide country-specific grid code compliance
- Adjustability to various local utility requirements

#### Life cycle service and support

- ABB's extensive global service network
- Extended warranties
- Service contracts
- Technical support throughout the service life

#### Modular industrial design

- Compact and easy-to-maintain product design
- Fast and easy installation
- Integrated and flexible DC input cabinet

#### **Extensive protections**

- DC and AC side protection with built-in fuses, surge protection and filters
- Increased reliability and safety with DC and AC side contactors
- Heavy-duty surge protection

#### **Proven technology**

• Based on ABB's market-leading technology platform used in frequency converters

#### Wide communication options

- Complete range of industrial data communication options
- Ethernet/Internet Protocol
- Remote monitoring

## **ABB** central inverters

## PVS800 - 500 to 1000 kW



#### Technical data and types

Type designation	PVS800-57-0500kW-A	PVS800-57-0630kW-B	PVS800-57-0875kW-B	PVS800-57-1000kW-C
Input (DC)				
DC voltage range, mpp ( $U_{DC, mpp}$ )	450 to 825 V	525 to 825 V	525 to 825 V	600 to 850 V
Maximum DC voltage ( $U_{\text{max}(DC)}$ )	1100 V	1100 V	1100 V	1100 V
Maximum DC current (I <sub>max(DC)</sub> ) 1)	1145 A	1230 A	1710 A	1710 A
Number of protected DC inputs	4 to 15 (+/-)	4 to 15 (+/-)	8 to 20 (+/-)	8 to 20 (+/-)
Output (AC)			·	
Nominal power (P <sub>N(AC)</sub> ) 1)	500 kW	630 kW	875 kW	1000 kW
Maximum output power 2)	600 kW	700 kW	1050 kW	1200 kW
Power at cosφ = 0.95 <sup>1)</sup>	475 kW	600 kW	830 kW	950 kW
Nominal AC current (I <sub>N(AC)</sub> )	965 A	1040 A	1445 A	1445 A
Nominal output voltage $(U_{N(AC)})^{3)}$	300 V	350 V	350 V	400 V
Output frequency	50/60 Hz	50/60 Hz	50/60 Hz	50/60 Hz
Harmonic distortion, current 4)	< 3%	< 3%	< 3%	< 3%
Distribution network type 5)	TN and IT	TN and IT	TN and IT	TN and IT
Efficiency				
Maximum <sup>6)</sup>	98.6%	98.6%	98.7%	98.8%
Euro-eta <sup>6)</sup>	98.2%	98.4%	98.5%	98.6%
Power consumption			,	
Own consumption in operation	490 W	490 W	650 W	650 W
Standby operation consumption	65 W	65 W	65 W	65 W
External auxiliary voltage 7)	230 V, 50 Hz			
Dimensions and weight				
Width/Height/Depth, mm (W/H/D)	2630/2130/708	2630/2130/708	3630/2130/708	3630/2130/708
Weight appr. 8)	1800 kg	1800 kg	2320 kg	2320 kg

 $<sup>^{\</sup>mbox{\tiny 1)}}$  630 kW at 45 °C. 500, 875 and 1000 kW at 50 °C.

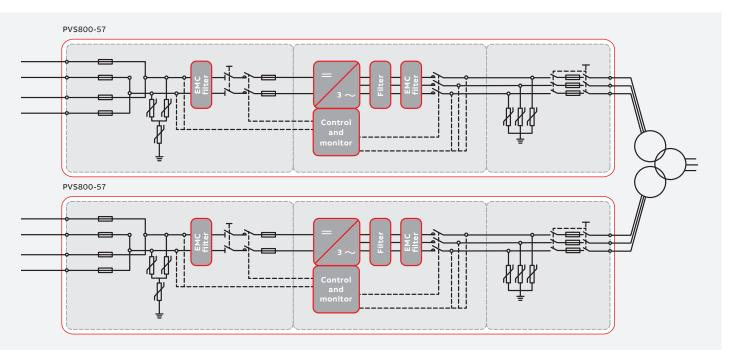
<sup>2)</sup> At 25 °C. See the user manual for details. 3) +/-10%

<sup>4)</sup> At nominal power

 $<sup>^{5)}</sup>$  Inverter side must be IT type  $^{6)}$  Without auxiliary power consumption at min U  $_{\rm DC}$   $^{7)}$  115 V, 60 Hz optional

<sup>&</sup>lt;sup>8)</sup> For the smallest number of protected inputs. See the user manual for details.

#### ABB central inverter design and power network connection



#### Technical data and types

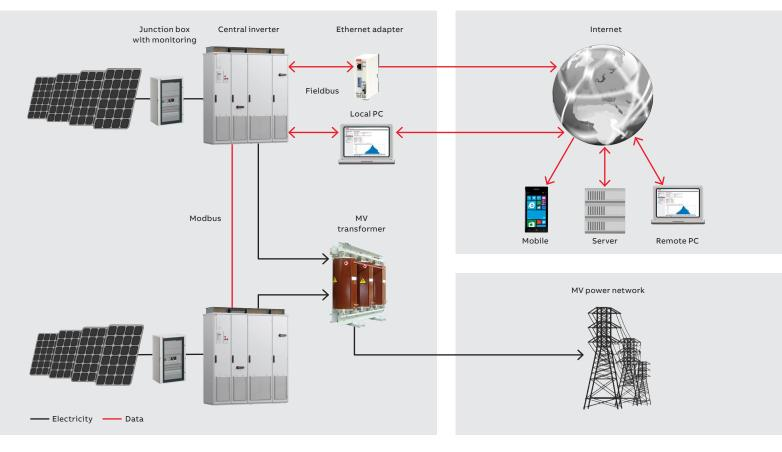
Type designation	PVS800-57-0500kW-A	PVS800-57-0630kW-B	PVS800-57-0875kW-B	PVS800-57-1000kW-C		
Environmental limits						
Degree of protection	IP42	IP42	IP42	IP42		
Ambient temp. range (nom. ratings) 9)	-15 to +50 °C	-15 to +45 °C	-15 to +50 °C	-15 to +50 °C		
Maximum ambient temperature 10)	+55 °C	+55 °C	+55 °C	+55 °C		
Relative humidity, not condensing	15 to 95%	15 to 95%	15 to 95%	15 to 95%		
Maximum altitude (above sea level) 11)	4000 m	4000 m	4000 m	4000 m		
Maximum noise level 12)	75 dBA	75 dBA	75 dBA	75 dBA		
Maximum air flow of the inverter section	5000 m <sup>3</sup> /h	5000 m <sup>3</sup> /h	7950 m³/h	7950 m³/h		
Protection						
Ground fault monitoring 13)	Yes	Yes	Yes	Yes		
Grid monitoring	Yes	Yes	Yes	Yes		
Anti-islanding	Yes	Yes	Yes	Yes		
DC reverse polarity	Yes	Yes	Yes	Yes		
AC and DC short circuit and over current	Yes	Yes	Yes	Yes		
AC and DC over voltage and temperature	Yes	Yes	Yes	Yes		
User interface and communications						
Local user interface	ABB local control panel					
Analog inputs/outputs	1/2	1/2	1/2	1/2		
Digital inputs/relay outputs	3/1	3/1	3/1	3/1		
Fieldbus connectivity	Modbus, PROFIBUS, EtherNet					
Product compliance						
Safety and EMC	CE conformity according to LV and EMC directives					
Certifications and approvals 14)	AS, CEI, EAC, IEC, P.O. 12.3, RCM, RD, VDE, ZA					
Grid support and grid functions	Reactive power compensation 15), Power reduction, LVRT, HVRT, Anti-islanding					

 <sup>&</sup>lt;sup>9)</sup> Frosting is not allowed. May need optional cabinet heating.
<sup>10)</sup> Power derating after 45 °C/50 °C
<sup>11)</sup> Power derating above 1000 m
<sup>12)</sup> At partial power typically < 70 dBA</li>

 <sup>13)</sup> Optional
14) More detailed information, please contact ABB
15) Also during the night



#### Data communication principle for ABB central inverters



### Options

- Integrated and flexible DC input extension cabinets
- Cabinet heating
- I/O extensions
- DC grounding (negative and positive)
- Fieldbus and Ethernet connections
- Current measurement to each DC input
- Warranty extensions
- Solar inverter care contracts

#### Accessories

- · Solar array junction boxes with string monitoring
- Remote monitoring solutions

#### Support and service

ABB supports its customers with a dedicated service network in more than 60 countries and provides a complete range of life cycle services from installation and commissioning to preventative maintenance, spare parts, repairs and recycling.

For more information please contact your local ABB representative or visit:

